Industrial Switches | Product Information

IS230 Series

Industrial Managed Layer 2 Switches

Our ruggedized IS230 Industrial managed Switches provide enduring performance in harsh environments, such as those found in outdoor IoT, transportation and industrial applications.

Overview

The Allied Telesis IS230 Series is a multipurpose product line of managed layer 2 switches ideal for industrial applications, including manufacturing, rail transportation (telecommunication and signaling), road transportation (traffic control), and Smart Cities.

With fanless operation and a wide operating temperature range of -40° to 75°C, the robust IS230 Series easily tolerates harsh and demanding environments, such as those found in industrial and outdoor deployments.

An integrated voltage regulator ensures the PoE output voltage always stays at the rated value, regardless of any fluctuations in the input voltage of powered devices. An extended input voltage range makes the IS230 Series ideal for deployment in traffic control cabinets.

Network resiliency

The IS230 Series supports highly stable and reliable network switching. You can customize the IS230 with X-Ring protocol to prevent network connection failure. X-Ring protocol recovers network faults within 20ms. It supports couple-ring, dual-ring and dual-homing network topologies. Dual-homing is available even if the other network is running a different ring protection protocol such as RSTP or STP.

Securing the Network Edge

Ensuring data protection means controlling network access. Protocols such as IEEE 802.1X port-based authentication guarantee that only known users are connected to the network. Unknown users who physically connect can be segregated into a pre-determined part of the network. This offers network guests Internet access, while ensuring the integrity of private network data.

Quality of Service

Comprehensive wire-speed QoS provides flow-based traffic management with Port/Tag Base and Type of Service prioritization. Bandwidth control limits ingress/ egress traffic and broadcast/ multicast/flooded unicast packets.

Gigabit and Fast Ethernet support

The IS230 Series offers combo ports supporting both Gigabit and Fast Ethernet Small Form-Factor Pluggables (SFPs). Support for both SFP types allows organizations to stay within budget even as they migrate to faster technologies.

Configurable power budget

On PoE-sourcing IS230 switches, all LAN ports source POE+ up to 30W. You can configure both the overall power budget and the power feeding limit on a per-port basis, to establish a close relationship between the power sourcing feature and the real capabilities of the external Power Supply Unit (PSU)¹.

Dual power inputs

The IS230 Series provides redundant power inputs for higher system reliability; the power inputs are protected against reverse polarity and over-current.

The integrated voltage regulator allows a wide input voltage range and ensures the PoE output voltage always stays at the rated value, regardless the fluctuation on input voltage.

ECO friendly

The IS230 Series are Energy Efficient Ethernet (EEE) devices. They facilitate power saving by switching off parts of the LAN that are not transmitting or recieving data. This sophisticated feature can significantly reduce operating costs, by reducing the power requirements of the switch and any associated cooling equipment.





Key Features

- ► Full Gigabit, wire speed ports
- Uplink combo ports
- ▶ 100/1000Mbps SFP support
- Flexible management interface (GUI, SNMP, CLI, TELNET and SSH)
- ► Network fault tolerance (X-Ring, STP, RSTP, and MSTP)
- VLAN stacking (Q-in-Q)
- Multicast support (IGMP and MLD snooping)
- Loopback detection and storm control
- ▶ Port mirroring
- Port trunking/link aggregation (LACP)
- Link Layer Discovery (LLDP)
- ▶ IEEE 802.3at PoE+ sourcing (30W)
- -40 to +75°C wide-range operating temperature
- Dual power inputs with voltage boost converter
- Alarm output
- Fanless

¹ PSU must be compliant with local/national safety and electrical code requirements. Select the supply with the most appropriate output power derating curve.

Allied Telesis

Specifications

PRODUCT	10/100/1000T	100/1000	POE+ ENABLED	SWITCHING	FORWARDING
	Copper Ports	Combo Ports	PORTS	FABRIC	Rate
IS230-10GP	8	2	8	20Gbps	14.88Mpps

ELECTRICAL/MECHANICAL APPROVALS			
Compliance Mark	CE, FCC, RCM, TUV, VCCI		
Safety	CSA C22.2 No. 61010-2-2 IEC60950-1 UL60950-1 UL61010-2-201	201	
EMC	AS/NZS CISPR 32, class / EN55024; EN55032, class EN61000-6-2; EN61000- FCC part 15B, class A ICES-003, issue 6, class VCCI, class A	s A -6-4, class A	
Electrostatic Discharge (ESD)	EN61000-4-2, level 3		
Radiated Susceptibility (RS)	EN61000-4-3, level 3		
Electrical Fast Transient (EFT)	EN61000-4-4, level 3		
Lighting/Surge immunity (Surge)	EN61000-4-5, level 3		
Conducted immunity (CS)	EN61000-4-6, level 3		
Magnetic field immunity	EN61000-4-8, level 4		
Railway	EN50121-4		
Traffic Control	NEMA-TS2		
Freefall	IEC60068-2-31	Class T2.3 (*	1m drop)
Shock	IEC60068-2-27 MIL-STD-810G 516.6		15g 11ms, half sine 15g 11ms, half sine
Vibration	IEC60068-2-6 MIL-STD-810G 516.6		1g @10~150Hz Procedure 1, Category 4, per Figure 514.6C-1

Performance

- Up to 8K MAC addresses
- Packet buffer memory: 512KB (4Mb)
- 8 priority QoS queues
- ▶ 4094 configurable VLANs
- 256 simultaneous VLANs
- ► Supports 9KB jumbo frames
- ▶ Up to 255 Layer 2 multicast entries

Other Interfaces

Туре	Serial console (UART)
Port no.	1
Connector	RJ-45 female
▶ Туре	Alarm Output (1A @24Vdc)
Port no.	1
Connector	2-pin Terminal Block*
Туре	Power Input
Port no.	2
Connector	2-pin Terminal Block*

* A single 6-pin screw Terminal Block includes both power input and alarm output

Environmental Specifications

- Operating temperature range: -40°C to 75°C (-40°F to 167°F)
- Storage temperature range: -40°C to 85°C (-40°F to 185°F)
- Operating humidity range: 10% to 95%RH non-condensing
- Storage humidity range: 10% to 95%RH non-condensing
- Operating altitude 3,000m maximum (9,843ft)

Mechanical

 EN 50022, EN 60715 Standardized mounting on rails

Environmental Compliance

- ► RoHS
- China RoHS
- ► WEEE

Physical Specifications

PRODUCT	WIDTH X DEPTH X HEIGHT	WEIGHT	ENCLOSURE	MOUNTING	PROTECTION RATE
IS230-10GP	74 x 105 x 152 mm (2.91 x 4.13 x 5.98 in)	1.2 Kg (2.6 4 lb)	Metal shell	DIN rail, wall mount	IP30

Power Characteristics

	INPUT		NO	POE LOAD		FULL F	POE+ LOAD		POE POWER	POE SOUR	CING PORTS
PRODUCT	VOLTAGE	COOLING	MAX POWER Consumption	MAX HEAT Dissipation	NOISE	MAX POWER Consumption	MAX HEAT DISSIPATION	NOISE	BUDGET	P0E (15W)	P0E+ (30W)
IS230-10GP	24~48Vdc	Fanless	19.3W @48Vdc	65.8 BTU/h	-	139.3W @48Vdc	475.3 BTU/h	-	120W	8	4

* including PD's consumption and margin

Standards and Protocols

Authentication

RFC 1321	MD5 Message-Digest algorithm
RFC 1828	IP authentication using keyed MD5

Encryption (management traffic only)

FIPS 186 Digital signature standard (RSA)	
FIPS 46-3 Data Encryption Standard (DES and 3DES)	

Ethernet

IEEE 802.2	Logical Link Control (LLC)
IEEE 802.3	Ethernet
IEEE 802.3ab	1000BASE-T
IEEE 802.3af	Power over Ethernet (PoE)
IEEE 802.3at	Power over Ethernet plus (PoE+)
IEEE 802.3az	Energy Efficient Ethernet (EEE)
IEEE 802.3u	100BASE-X
IEEE 802.3x	Flow control - full-duplex operation
IEEE 802.3z	1000BASE-X

IPv4 Features

IPv4 rea	lures
RFC 768	User Datagram Protocol (UDP)
RFC 791	Internet Protocol (IP)
RFC 792	Internet Control Message Protocol (ICMP)
RFC 793	Transmission Control Protocol (TCP)
RFC 826	Address Resolution Protocol (ARP)
RFC 894	Standard for the transmission of IP datagrams
	over Ethernet network
RFC 919	Broadcasting Internet datagrams
RFC 922	Broadcasting Internet datagrams in the
	presence of subnets
RFC 932	Subnetwork addressing scheme
RFC 950	Internet standard subnetting procedure
RFC 1042	Standard for the transmission of IP datagrams
	over IEEE 802 networks
RFC 1071	Computing the Internet checksum
RFC 1122	Internet host requirements
RFC 1191	Path MTU discovery
RFC 1918	IP addressing
RFC 2581	TCP congestion control over Ethernet
	networks

IPv6 Features

RFC 1981	Path MTU discovery for IPv6
RFC 2460	IPv6 specification
RFC 2464	Transmission of IPv6 packets over Ethernet networks
RFC 3484	Default address selection for IPv6
RFC 3587	IPv6 global unicast address format
RFC 4193	Unique local IPv6 unicast addresses
RFC 4291	IPv6 addressing architecture
RFC 4443	Internet Control Message Protocol (ICMPv6)
RFC 4861	Neighbor discovery for IPv6
RFC 4862	IPv6 Stateless Address Auto-Configuration
	(SLAAC)
RFC 5014	IPv6 socket API for source address selection

IEEE 802.1A	BLink Layer Discovery Protocol (LLDP)
RFC 1155	Structure and identification of managemer information for TCP/IP-based Internets
RFC 1157	Simple Network Management Protocol (SNMP)
RFC 1212	Concise MIB definitions
RFC 1213	MIB for network management of TCP/
DE0 1000	IP-based Internets: MIB-II
RFC 1239	Standard MIB
RFC 2674	Definitions of managed objects for bridges with traffic classes, multicast filtering and VI AN extensions
RFC 2819	RMON MIB (groups 1,2,3 and 9)
RFC 2863	Interfaces group MIB
RFC 3418	MIB for SNMP
RFC 3635	Definitions of managed objects for the Ethernet-like interface types
RFC 4022	MIB for the Transmission Control Protocol (TCP)
RFC 4113	MIB for the User Datagram Protocol (UDP)
RFC 4188	Definitions of managed objects for bridges

IGMP snooping (IGMPv1, v2 and v3)			
IGMP snooping fast-leave			
MLD snoopir	ng (MLDv1 and v2)		
RFC 2236	Internet Group Management Protocol v2		
	(IGMPv2)		
RFC 2710	Multicast Listener Discovery (MLD) for IPv6		
RFC 2715	Interoperability rules for multicast routing		
	protocols		
RFC 3376	IGMPv3		
RFC 3810	Multicast Listener Discovery v2 (MLDv2) for		
	IPv6		
RFC 4541	IGMP and MLD snooping switches		
Quality of Service (QoS)			

Quality of Service (QoS)

IEEE 802.1p	Priority tagging		
RFC 2211	Specification of the controlled-load network		
	element service		
RFC 2474	DiffServ precedence for eight queues/port		
RFC 2475	DiffServ architecture		
RFC 2597	DiffServ Assured Forwarding (AF)		
RFC 3246	DiffServ Expedited Forwarding (EF)		
Resiliency Features			
IEEE 802.1AXLink aggregation (static and LACP)			

IEEE 802.1A/	CLINK aggregation (static and LAGP)
IEEE 802.1D	MAC bridges
IEEE 802.1s	Multiple Spanning Tree Protocol (MSTP)
IEEE 802.1w	Rapid Spanning Tree Protocol (RSTP)
IEEE 802.3ac	Static and dynamic link aggregation

Security Features

occurry reatures		
SSH remote login		
SSLv2		
IEEE 802.1X	authentication protocols (TLS, TTLS, PEAP	
	and MD5)	
IEEE 802.1X	multi-supplicant authentication	
IEEE 802.1X	port-based network access control	
RFC 2818	HTTP over TLS ("HTTPS")	
RFC 2865	RADIUS authentication	
RFC 2866	RADIUS accounting	
RFC 2986	PKCS #10: certification request syntax	
	specification v1.7	
RFC 3579	RADIUS support for Extensible Authentication	
	Protocol (EAP)	
RFC 3580	IEEE 802.1x RADIUS usage guidelines	
RFC 3748	Extensible Authentication Protocol (EAP)	
RFC 4251	Secure Shell (SSHv2) protocol architecture	
RFC 4252	Secure Shell (SSHv2) authentication protocol	
RFC 4253	Secure Shell (SSHv2) transport layer protocol	
RFC 4254	Secure Shell (SSHv2) connection protocol	
RFC 5246	Transport Layer Security (TLS) v1.2	
RFC 5656	Elliptic curve algorithm integration for SSH	
RFC 6668	SHA-2 data integrity verification for SSH	
RFC 6818	Updates to the Internet X.509 Public Key	
	Infrastructure Certificate and	
	Certificate Revocation List (CRL) Profile	
RFC 6960	X.509 Internet Public Key Infrastructure	
	Online Certificate Status Protocol - OCSP	
O		

Services

RFC 854	Telnet protocol specification
RFC 855	Telnet option specifications
RFC 857	Telnet echo option
RFC 858	Telnet suppress go ahead option
RFC 1091	Telnet terminal-type option
RFC 1350	The TFTP protocol (revision 2)
RFC 1985	SMTP service extension
RFC 2131	Dynamic Host Configuration Protocol
RFC 2616	Hypertext Transfer Protocol - HTTP/1.1
RFC 2821	Simple Mail Transfer Protocol (SMTP)
RFC 3046	DHCP relay agent information option (DHCP
	option 82)
RFC 3315	Dynamic Host Configuration Protocol for IPv6
	(DHCPv6)
RFC 3396	Encoding Long Options in the Dynamic Host
	Configuration Protocol (DHCPv4)

VLAN Support

Generic VLAN Registration Protocol (GVRP) IEEE 802.1ad Provider bridges (VLAN stacking, Q-in-Q) IEEE 802.1Q Virtual LAN (VLAN) bridges IEEE 802.3ac VLAN tagging

Ordering Information

Switches

The DIN rail and wall mount kits are included.

AT-IS230-10GP-80

8x 10/100/1000T, 2x 100/1000X SFP combo, Industrial Layer 2 Switch, POE+ support (120W)

Supported SFP Modules

Refer to the installation guide for the recommended Max. Operating Temperature according to the selected SFP module.

1000Mbps SFP Modules

AT-SPBD10-13 10 km, 1G BiDi SFP, LC, SMF (1310Tx/1490Rx)

AT-SPBD10-14 10 km, 1G BiDi SFP, LC, SMF (1490Tx/1310Rx)

AT-SPBD20-13/I 20 km, 1G BiDi SFP, SC, SMF, I-Temp (1310Tx/1490Rx)

AT-SPBD20-14/I 20 km, 1G BiDi SFP, SC, SMF, I-Temp (1490Tx/1310Rx)

AT-SPEX 2 km, 1000EX SFP, LC, MMF, 1310 nm

AT-SPLX10 10 km, 1000LX SFP, LC, SMF, 1310 nm

200

AT-SPLX10/I 10 km, 1000LX SFP, LC, SMF, 1310 nm, I-Temp AT-SPLX40 40 km, 1000LX SFP, LC, SMF, 1310 nm

AT-SPSX 550 m, 1000SX SFP, LC, MMF, 850 nm

AT-SPSX/I 550 m, 1000SX SFP, LC, MMF, 850 nm, I-Temp

AT-SPZX80 80 km, 1000ZX SFP, LC, SMF, 1550 nm

100Mbps SFP Modules

AT-SPFX/2 2 km, 100FX SFP, LC, MMF, 1310 nm

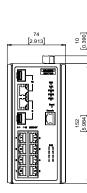
AT-SPFX/15 15 km, 100FX SFP, LC, SMF, 1310 nm

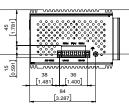
AT-SPFXBD-LC-13 15 km, 100FX BiDi SFP, LC, SMF (1310 Tx/1550 Rx)

AT-SPFXBD-LC-15 15 km, 100FX BiDi SFP, LC, SMF (1550 Rx/1310 Tx)

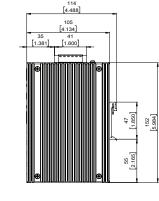
Dimensions


(mm)

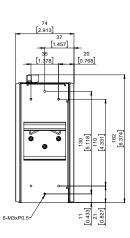


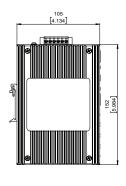


56 222









Panel Cut-out Dimensions: 105 x 152 x 74 mm (4.14 x 5.98 x 2.91 in)

Allied Telesis

NETWORK SMARTER

 North America Headquarters
 19800 North Creek Parkway
 Suite 100
 Bothell
 WA 98011
 USA
 T: +1 800 424 4284
 F: +1 425 481 3895

 Asia-Pacific Headquarters
 11 Tai Seng Link
 Singapore
 534182
 T: +65 6383 3832
 F: +65 6383 3830

 EMEA & CSA Operations
 Incheonweg 7
 1437 EK Rozenburg
 The Netherlands
 T: +31 20 7950020
 F: +31 20 7950021

alliedtelesis.com

© 2018 Allied Telesis, Inc. All rights reserved. Information in this document is subject to change without notice. All company names, logos, and product designs that are trademarks or registered trademarks are the property of their respective owners. 617-000643_ RevB